#### **ADC3** becomes ADC9



# More of the same but better

:hager

# New Onekombo: more of the same, but better

Our ADC3 range is Australia's most popular single module RCBO and has been for the last 10 years.

Hager's new generation of single module RCBOs, ADC9, keeps all the features of the ADC3 and fits perfectly into our onekonekt system.

Apart from a reduction in size for ease of installation, it is almost the same product on the outside... but much better on the inside with benefits such as switched neutral capability and extension of the range (new D curve 30mA and 10mA type I).

More efficient, with an extended range, bottom line is the ADC9 is another great evolution atop the already great ADC3... same same, but better!

**Existing range** 

New range

ADC3xxT

becomes

ADC9xxT





### **Keep good habits**



Bi-connect terminals enable supply from either cables in the cage or busbars in the slot; allowing full connection capacity.



Equipped with a Neutral-in 1 metre long fly lead, the 1 module RCBO has one less cable to connect, reducing installation time.



Fits in our DIN enclosures and Invicta panelboards.

#### Easier, safer, faster

#### 01 Extra space when wiring

Reduced height allows more wiring space in the enclosure (up to 20% extra in Golf enclosure)

02
Electrically
Bi-directional

03 Switched Neutral




04
Insulation
resistance test is
faster to perform

05
Built in fault trip indicator

## onekonekt system easier, faster, safer

With bi-connect terminals, bi-stable DIN clip, and neutral flying lead, same as the ADC3, the new ADC9 fits perfectly into the onekonekt system. Its reduced size makes it the perfect replacement for an MCB.







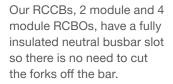




All Hager Modular Protection Devices can be connected with either a single phase or a three phase busbar. Single phase or 3 phase 80A busbar simplifies the board connection and drastically decreases the number of cables.

Bi-connect terminals enable supply from either cables in the cage or busbars in the slot; allowing full connection capacity. Busbar is held in position prior to tightening terminals with our unique clip system, leaving one hand free.







Unused forks can remain in-situ for future use. Busbar and endcaps ensure IP2x insulation - no direct contact with live parts, even with an open board.



Identification of circuits reflects your professional touch. The label holders are a neat and durable protection for the labels.



The bi-stable DIN clip ensures easy removal of a single product on the fork busbar without disconnecting other devices or wiring.

# Single module RCBO Extended range more opportunities in specific areas

Hager's new Onekombo range has now been extended with 10mA (Type I) and D curve products for a wider range of applications.



#### **Switched Neutral Applications**

Accommodate the requirement for switched neutral applications with a smaller footprint. Our extended range offers you full compatibility with our Onekonekt system. Examples include:

- Construction sites (temporary boards)
- Transportable structures (demountable, caravans, motorhomes etc)
- Patient areas
- Shows and carnivals
- EVCS
- Solar (PV) installations



#### 10mA Applications (Type I)\*

Suitable for medical applications, socket outlets in homecare scenarios and patient care environments are required to be protected by Type I RCDs. Examples include:

- Homecare applications (e.g. protecting the socket for home dialysis machines)
- Socket outlets of patient areas (e.g. medical centres, pathologies, optometries etc.)

#### **D** Curve Applications

Designed for loads with high inrush currents. The new D curve overcurrent protection is ideal for ensuring continuity of service while offering RCD protection. Examples include:

- Heavy machinery
- Large pumps and motors
- Some EVCS



# Wiring rules: RCD Selection What you need to know

Based on the waveform of the earth leakage currents they are sensitive to, the wiring rules AS/NZS 3000 references various types of RCDs.



## General purpose use Type AC

RCD can detect and respond to AC sinusoidal waves only.



### **Equipment incorporating electronic components**

#### Type A

RCD can detect and respond as for type AC, PLUS pulsating DC components.



## Equipment with frequency inverters Type F

RCD can detect and respond as for Type A, PLUS mixed frequency residual current.



## Variable speed drives, induction motors

#### Type B



RCD can detect and respond for Type F, PLUS smooth DC residual current.



Due to the style of circuits, the nature of loads connected to these circuits and their frequent use of electronic equipment and switched mode power supplies, Hager believe that the majority of electrical circuits in residential applications will require a Type A RCD solution, at least.


#### **RCD** Examples of type of equipment / load Resistive, Capacitive, Inductive loads generally without any electronic components, typically: - Oven/Hob with resistive heating elements (no electronic clock/timer etc.) - Class II consumers: Hair dryer, etc. - Lights: Incandescent, Tungsten & halogen lighting Leads with electronic components, typically: - Class I appliances: IT and Multimedia equipment, washing machines - Single phase Solar inverter where any smooth DC fault current is less than 6mA - Electric vehicle (EV) charging where any smooth DC fault current is less than 6mA Type I is a special Type A, 10mA, with a tripping time less than 40ms: - Patient areas: medical equipment of Class I (a) permanently wired or plugged in socket-outlets Type A is also suitable for Type AC applications. Hager offers a comprehensive range of Type A products which includes single module RCBO (ADC9...), 4P RCBO and RCCBs. Frequency controlled equipment / appliances including Single phase inverters, typically: - Some air conditioning systems featuring power inverter technology - Some heat pump hot water systems where any smooth DC fault current is less than 10mA - Some motor driven machinery Type F is also suitable for Type AC and Type A applications. Hager offers 2P and 4P Type F RCCBs. Electronic equipment including multi-phase inverters, typically: - Variable speed drive - Electric Vehicle charging where any smooth DC fault current is greater than 6mA - Solar inverter where any smooth DC fault current is greater than 6mA - Industrial machines - Cranes and lifts Type B is also suitable for Type AC, Type A and Type F applications. Hager offers 2P and 4P Type B RCCBs.

Note: Refer to the Wiring Rules and manufacturer's instructions for more information.

## RCDs Applications


Address any specification with Hager's comprehensive range of RCDs.

### Photovoltaic installations



Photovoltaic cells are becoming increasingly popular with end users. During connection of the solar inverter to the switchboard, the cable layout will dictate the protection requirement. When installed behind the building surface, Type A RCDs with switched neutral are suitable to substitute the mechanical protection of the cable.

### Home care and medical applications



Due to the critical nature of medical installations, RCDs with high sensitivity and fast trip times are required (Type I). Home care medical installations now must also comply with the same installation rules as for patient areas (AS/NZS 3003).

Guidance on the safe use of electricity in patient care is given in AS/NZS 2500.

## Home Appliances



Type A RCDs are adequate for protecting circuits with whitegoods such as air conditioners. However, with newer inverter driven motors and compressors in appliances, there is a possibility of having mixed frequency leakage currents. In this scenario, a Type F RCD maybe used to increase the safety of the installation.

## **Electrical vehicle** charging stations



With increased adoption of electric vehicles, choosing the right protection for charging systems is required. Each connecting point should be protected by its own switched neutral RCD of at least Type A (30mA).

Where the EVCS is equipped with a socket outlet or vehicle connector, protective measures against DC fault current should be taken. In some cases, a Type B RCD maybe required.

## RCBOs mounted on DIN rail



Three phase Cat ref.	ADA5xxT	ADM4xxT	AEM4xxT	ADX4xxT	AEX4xxT
	ADAJAAI	ADIVITAXI	ALIVITAXI	ADATAAI	ALATAXI
Earth fault wave form	Type A				
Overcurrent trip	C curve				
characteristic					
Breaking capacity	10kA	6kA	6kA	10kA	10kA
Current rating	6A to 32A	6A to 40A	6A to 40A	6A to 40A	6A to 40A
Residual	30mA	30mA	100mA	30mA	100mA
current (I△n)					
Poles	1P+N	4P	4P	4P	4P
I.R. test facility*	Yes	Yes	Yes	Yes	Yes
Fork busbar	2P	3P	3P	3P	3P

<sup>\*</sup>Insulation Resistance test can be carried out without disconnecting outgoing conductors.

## RCCBs mounted on DIN rail

Single phase Cat ref.	CDA2xxT	CDA5xxT	CEA5xxT	CDF5xxT	CDB5xxT
Earth fault wave form	Туре А	Type A	Туре А	Type F	Туре В
Current rating	25A to 63A	80A to 100A	25A to 100A	40A to 63A	25A to 63A
Residual current (I△n)	30mA	30mA	100mA	30mA	30mA
Short circuit withstand (Inc)	6kA	10kA	10kA	10kA	10kA
Poles	2P	2P	2P	2P	2P
I.R. test facility*	Yes	Yes	Yes	Yes	No
Fork busbar	1P	1P	1P	1P	No

Three phase				0	0
Cat ref.	CDA4xxT	CDA6xxT	CEA6xxT	CDF6xxT	CDB6xxT
Earth fault wave form	Type A	Type A	Туре А	Type F	Type B
Current rating	25A to 63A	80A to 100A	25A to 100A	40A to 63A	25A to 63A
Residual current (I△n)	30mA	30mA	100mA	30mA	30mA
Short circuit withstand (Inc)	6kA	10kA	10kA	10kA	10kA
Poles	4P	4P	4P	4P	4P
I.R. test facility*	Yes	Yes	Yes	Yes	No
Fork busbar	3P	3P	3P	3P	No

The use of RCCBs is not recognised as a safe means of protection and must always be used in conjunction with an overcurrent protection device such as a circuit breaker.

<sup>\*</sup>Insulation Resistance test can be carried out without disconnecting outgoing conductors.

## RCBOs for Invicta panelboards

Single phase Cat ref.	ACC9xxT	ADC9xxT	ADD9xxT	
Earth fault wave form	Type A	Type A	Type A	
Overcurrent trip characteristic	C curve	C curve	D curve	
Breaking capacity	6kA	6kA	6kA	
Current rating	6A to 32A	6A to 32A	6A to 25A	
Residual	10mA	30mA	30mA	
current (I△n)	Type I			
Poles	1P+N	1P+N	1P+N	
I.R. test facility*	Yes	Yes	Yes	
Features	<ul><li>invicta panelboards</li><li>reduced height</li></ul>			







Performa Panelboard

<sup>\*</sup>Insulation Resistance test can be carried out without disconnecting outgoing conductors.

# RCBOs, Add-on Block for Invicta and Performa panelboards

Single phase				
Cat ref.	ADA1xxT	AD1xxB	ACA1xxT	AC1xxB
Earth fault wave form	Type A	Type A	Type A	Type A
Overcurrent trip characteristic	C curve	C curve	C curve	C curve
Breaking capacity	6kA	10kA	6kA	10kA
Current rating	6A to 45A	6A to 32A	6A to 32A	6A to 32A
Residual	30mA	30mA	10mA	10mA
current (I△n)			General Purpose	General Purpose
Poles	1P	1P	1P	1P
I.R. test facility*	No	No	No	No
Features	<ul><li>performa panelb</li><li>unswitched neut</li></ul>			

Three phase Cat ref.	BD163T	BE163T	BF163T
Earth fault wave form	Type A	Type A	Type A
Current rating	63A	63A	63A
Residual current (I△n)	30mA	100mA	300mA
Short circuit withstand (Inc)	6kA	6kA	6kA
Poles	3P	3P	3P
I.R. test facility*	No	No	No
Features	<ul><li>invicta panelboards</li><li>performa panelboards</li><li>unswitched neutral</li></ul>		

0 0 = 0.75

0000

<sup>\*</sup>Insulation Resistance test can be carried out without disconnecting outgoing conductors.



Hager Electro Pty Ltd Unit 17/2-8 South Street Rydalmere NSW 2116 hagerelectro.com.au

**Nationwide sales** Phone: 1300 850 253 Fax: 1300 424 372

Email: customerservice@hagerelectro.com.au