Monitoring Relays True RMS 3-Phase, Phase Sequence/Loss - Asymmetry **CARLO GAVAZZI** Types DPB02, PPB02





 TRMS 3-phase phase sequence, phase loss and asymmetry monitoring relays

- Detect when all 3 phases are present and have the correct sequence
- Detect if asymmetry level is below the set value
- Measure their own power supply
- Selection of measuring range by DIP-switches
- Adjustable asymmetry on relative scale
- Adjustable delay function (0.1 to 30 s)
- Output: 8 A relay SPDT N.E.
- For mounting on DIN-rail in accordance with . DIN/EN 50 022 (DPB02) or plug-in module (PPB02)
- 22.5 mm Euronorm housing (DPB02) or 36 mm plug-in module (PPB02)
- LED indication for relay, alarm and power supply ON

DPB 02 C M23

Supply: 380 to 480 VAC

DPB 02 C M48

Product Description

3-phase or 3-phase+neutral line voltage monitoring relay for phase sequence, phase loss and asymmetry with built-in time delay function.

Supply ranges from 208 to 480 VAC covered by two multi voltage relays.

Ordering Key

Housing		
Function ———		
Type		
51		
Item number —		
A I I		
Output —		_
Dower owneh/		
Power supply —		

Type Selection

Mounting	Output	Supply: 208 to 240 VAC	Supply: 380 to 415 VAC
DIN-rail	SPDT	DPB 02 C M23	PPB 02 C M48
Plug-in	SPDT	PPB 02 C M23	

Input Specifications

Input L1, L2, L3, N	DPB02: Terminals L1, L2, L3, N PPB02: Terminals 5, 6, 7, 11 Measure their own supply
Note: Connect the neutral only if it is intrinsically at the star centre	
Measuring ranges 208 to 240 VAC 380 to 480 VAC (DPB02CM48) 380 to 415 VAC (PPB02CM48)	177 to 275 ΔVAC 323 to 550 ΔVAC 323 to 475 ΔVAC
Ranges	0.4- 00%
Asymmetry	2 to 22% of the nominal voltage
Note: The input voltage must not exceed the maxi- mum rated voltage or drop below the minumum rated voltage reported above.	

Output Specifications

Output	SPDT relay		
Rated insulation voltage	250 VAC		
Contact ratings (AgSnO ₂)			
Resistive loads AC 1	μ 8 A @ 250 VAC		
DC 12	5 A @ 24 VDC		
Small inductive loads AC 15	2.5 A @ 250 VAC		
DC 13	2.5 A @ 24 VDC		
Mechanical life	\geq 30 x 10 ⁶ operations		
Electrical life	$\geq 10^5$ operations		
	(at 8 A, 250 V, $\cos \varphi = 1$)		
Operating frequency	≤ 7200 operations/h		
Dielectric strength			
Dielectric voltage	2 kVAC (rms)		
Rated impulse withstand volt.	· · · ·		
· · · · · · · · · · · · · · · · · · ·	····· (··=· • • • • • • · · ·		



Supply Specifications

Power supply	Overvoltage cat. III	Power ON delay		$1~s\pm0.5~s$ or $6~s\pm0.5~s$
Rated operational voltage through terminals: L1, L2, L3, N (DPB02) 5, 6, 7, 11 (PPB02) M23 - Delta Voltage:	(IEC 60664, IEC 60038) 208 to 240 VAC ± 15%	Reaction time Incorrect phase sequ total phase loss Asymmetry Alarm ON delay	uence or	< 200 ms < 200 ms (delay < 0.1 s)
M48 (DIN-rail) - Delta Voltage:	45 to 65 Hz 380 to 480 VAC ± 15%	Alarm OFF delay		< 200 ms (delay < 0.1 s)
M48 (DIN-rail) - Star Voltage:	45 to 65 Hz 220 to 277 VAC ± 15% 45 to 65 Hz	Accuracy Temperature drift Delay ON alarm Repeatability		(15 min warm-up time) ± 1000 ppm/°C ± 10% on set value ± 50 ms ± 0.5% on full-scale
M48 (Plug-in) - Delta Voltage:	380 to 415 VAC ± 15% 45 to 65 Hz	Indication for		
M48 (Plug-in) - Star Voltage:	220 to 240 VAC ± 15% 45 to 65 Hz	Power supply ON Alarm ON		LED, green LED, red (flashing 2 Hz during delay time)
DPB02CM23, PPB02CM23	13 VA @ ∆230 VAC, 50 Hz	Output relay ON		LED, yellow
DPB02CM48, PPB02CM48 13 VA @ ∆400 VAC, 50 Hz Supplied by L1 and L2 Deg Pol Op		Environment Degree of protection Pollution degree Operating temperature @ Max. voltage, 50 Hz @ Max. voltage, 60 Hz Storage temperature		IP 20 3 (DPB02), 2 (PPB02) -20 to 60°C, R.H. < 95% -20 to 50°C, R.H. < 95% -30 to 80°C, R.H. < 95%
		Housing	-	
		Dimensions	DPB02 PPB02	22.5 x 80 x 99.5 mm 36 x 80 x 94 mm PA66 or Noryl
		Weight		Approx. 120 g
		Screw terminals Tightening torque		Max. 0.5 Nm acc. to IEC 60947
		Product standard		EN 60947-5-1
		Approvals		UL, CSA CCC (GB14048.5) only DPB
		CE Marking		L.V. Directive 2006/95/EC EMC Directive 2004/108/EC
		EMC Immunity Emissions		According to EN 61000-6-2 According to EN 61000-6-3

Mode of Operation

Connected with the 3 phases (and neutral) DPB02 and PPB02 operate when all 3 phases are present at the same time, the phase sequence is correct and the asymmetry is under the set level.

Asymmetry is defined as follows:

> $max{|\Delta V_{ph-ph}|}$ nom. voltage

measuring phasewhen phase voltages and also as follows:

 $max\{|\Delta V_{ph\text{-}n}|\}$ nom. voltage

when measuring phase-neutral voltages.

If the asymmetry exceeds the set level the red LED starts flashing 2 Hz and the output relay releases after the set time period. If the phase sequence is incorrect or one phase is lost, the output relay releases immediately. Only 200 ms delay occurs. The failure is indicated by the

red LED flashing 5 Hz after the alarm condition occurs. Example 1 (mains network monitoring)

General Specifications

The relay monitors asymmetry, phase loss and correct phase sequence.

Example 2 (load monitoring)

The relay releases in case of interruption of one or more phases or when the asymmetry exceeds the set level.



Function/Range/Level and Time Delay Setting

Adjust the input range setting the DIP switches 3 and 4 as shown below. To access the DIP swiches open the grey plastic cover as shown below

Selection of asymmetry and time delay:

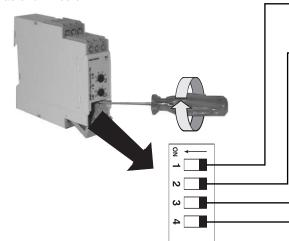
Setting of asymmetry on rel-

Centre knob:

ative scale.

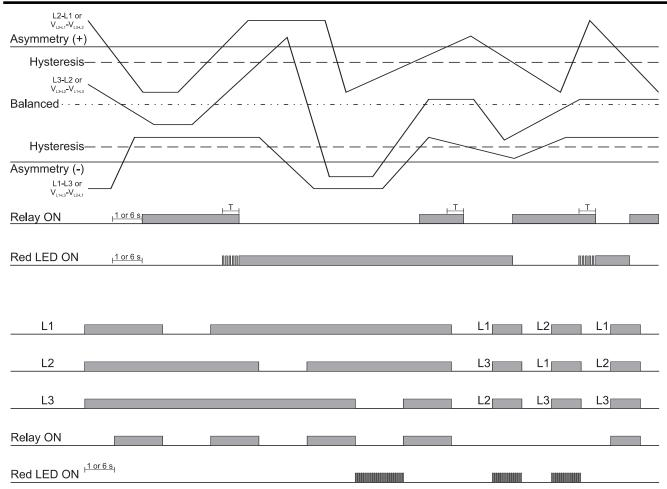
Lower knob: Setting of delay on alarm time on absolute scale (0.1 to 30 s).

Select the desired function setting the DIP switches 1 and 2 as shown below.



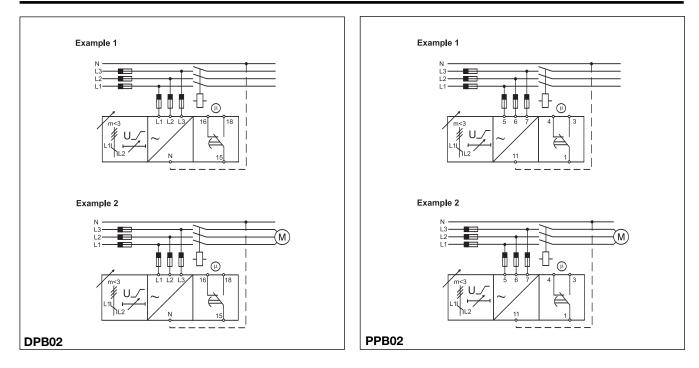
	Power ON d	Power ON delay				
		ON: 6 s ± 0.5 s OFF: 1 s ± 0.5 s				
	Monitored v	Monitored voltage				
	0	ON: Phase-Neutral OFF: Phase-Phase				
Γ	Measuring r	Measuring range				
	SW3	ON	ON	OFF	OFF	
	SW4	ON	OFF	ON	OFF	
	M23 Ph-Ph Voltage	208 VAC	220 VAC	230 VAC	240 VAC	
	M48 Ph-Ph Voltage	380 VAC	400 VAC	415 VAC	480 VAC DPB02 only	
	M48 Ph-N Voltage	220 VAC	230 VAC	240 VAC	277 VAC DPB02 only	

Operation Diagrams

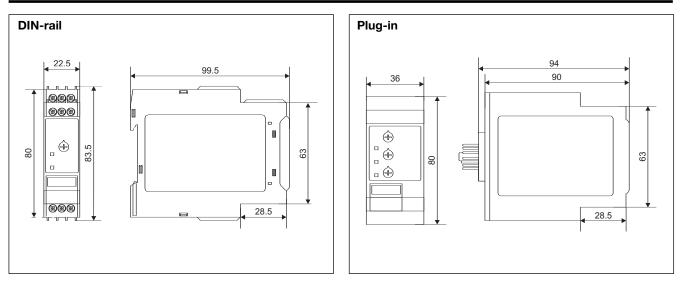




Wiring Diagrams



Dimensions



X-ON Electronics

Largest Supplier of Electrical and Electronic Components

Click to view similar products for Carlo Gavazzi manufacturer:

Other Similar products are found below :

30/PR1 30/PR2 30/PR3 5100526 5100530 5100531 5100532 5100533 5100540 5100561 5100562 5500083 A108120060 A208024060 A208220006 A82-10250 A82-10500 A82-20100 A82-2025 A82-20250 A82-2050 A82-2050 A94-10 A94-20 ACC-D2 ACD34-MB01 ACR1252U AD1016H AD1040 AD1047 AD2000 ADAPT1605 AFP-02 AI-400 AJ150 AL-125-120VAC AMB18-A AMB30-A AMB8-S AMPF-MB1 AO1026 AO1030 AO1032 AO1035 AO1036 AO1051 AO1058 AO1059 AP1020 AP1021