LEDsmart[™] **Adaptive Phase Dimmer**



www.diginet.net.au



Range

MEDM

Overview

Designed in Australia to provide optimised dimming of LED based lamps and drivers, this high quality, two-wire phase control wall plate dimmer has a minimum load rating of 2W, allowing it to adapt to a wide range of available LED drivers.

Although optimised for LED lighting loads, this dimmer also provides excellent compatibility with other common lamps types such as incandescent lamps, 12V halogen (dichroic) lamps/ transformers and CFL's.

Features

Fits Australian wall switch

plate apertures (For example, the Sylvania Trader Cougar range, plus HPM and Clipsal ranges)

Rotary control with mechanical

adjustment for minimum brightness level

Separately switched 2-wire

design – no neutral wire connection required for wallplate retrofit installation

An integrated LED indicator

illuminates the dimmer knob and switch at low dimming levels

Minimum brightness

typically 0%

Incorporates a thermal fuse to protect itself against overheating

Incorporates filtering to reduce load brightness variation under conditions of line voltage ripple

signal injection Thermal wind-back for overload

and over-temperature protection

"Soft-start" to help prolong the lamp and driver life

Protected against damage from connection to incompatible inductive load types (i.e., motor loads), via conduction angle

wind-back

Stable operation with most

non-dimmable lamps (to a limited dimming level, lamp dependent)

Inherent immunity to

installation wiring short circuit fault

Complies with all relevant

Australian safety standards





LEDsmart™ Adaptive Phase Dimmer

Optimised for LED lighting loads

Specifications

Compatible Load Types				
Load Symbol	Load Type	Maximum Load	Notes	
			The LED driver must be dimmable. Please consult LED manufacturers specifications	
	Dimmable LED Drivers	400W	Maximum permitted number of drivers is 400W divided by driver nameplate power rating.	
			Due to variety of LED lamp designs, maximum number of LED lamps is further dependent on power-factor result when connected to dimmer.	
□ //⊗	Electronic Transformers	400W		
	Iron-Core Transformers (Standard)	250W	Due to variety of transformer designs, maximum LV lighting load is further dependent on transformer efficiency.	
	Iron-Core Transformers (Toroidal)	300W		
·Ö-	Incandescent / 240V halogen	350W		
· (=	Dimmable CFLs	400W	Due to variety of CFL designs, maximum number of CFL lamps is dependent on particular CFL make/model.	

Multi-gang de-rating	De-rating Examples	
In applications where multiple dimmers are installed in a multi-gang plate, a de-rating factor is applied to the	Example 1 – Two dimmers (and associated switches) installed in a wall plate. The maximum LED load which can be connected to each dimmer = 400W x 0.85 = 340W per dimmer	
maximum load as follows	Example 2 – Three dimmers (and associated switches) installed in a wall plate The maximum LED load which can be connected to each dimmer = 350W x 0.70 = 245W per dimmer	
Number of dimmers per plate	De-rating factor	
1 (plus a separate switch)	No de-rating	
2 (plus 2 separate switches)	0.85	
3 (plus 3 separate switches)	0.70	

Incompatible Load types

Ceiling Sweep Fan motors

Nominal Line Voltage Amplitude Range	
Line Voltage Frequency	50Hz Nominal (47-53Hz)
Load Brightness Control Range	<1% to > 95% (load dependent)
Rated Load	Refer Compatible Loads
Minimum Load	2W



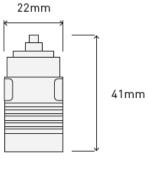


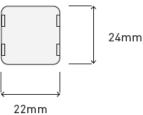
LEDsmart™ Adaptive Phase Dimmer

Optimised for LED lighting loads

Dimensions

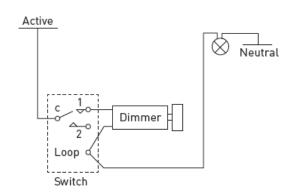
LEDsmart Dimmer



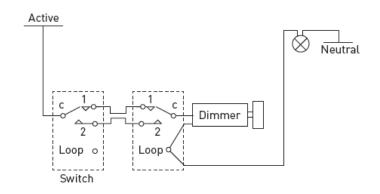


Typical Electrical Connections

One-Way Connection Diagram



Two-Way Connection Diagram



Approvals & Compliance







CONTACT INFORMATION

Web www.diginet.net.au General Enquiries: 1300 95 DALI (3254)

Technical Services: 1300 95 3244 Fax: 1300 95 3257

PRODUCT OF GERARD LIGHTING PTY LTD

ABN - 89 095 788 864 96-112 Gow Street Padstow NSW 2211

DIGINET IS A BRAND OF GERARD LIGHTING

The product includes a TWO-YEAR WARRANTY against manufacturing defects. Fully warranty terms can be found here www.diginet.net.au COPYRIGHT. ©This document is copyright to Gerard Lighting Pty Ltd. Except as permitted under relevant law, no part of this user and installation guide may be reproduced by any process without written permission of and acknowledgement to Gerard Lighting. DISCLAIMER. Gerard Lighting Pty Ltd reserves the right to alter the specifications, designs or other features of any items and to discontinue any items at any time without notice and without liability. While every effort is made to ensure that all information in this user and installation guide is correct, no warranty of accuracy is given and Gerard Lighting shall not be liable for any error. TRADEMARKS. The identified trademarks and copyrights are the property of Gerard Lighting Pty Ltd unless otherwise noted.

sales@diginet.net.au

support@diginet.net.au