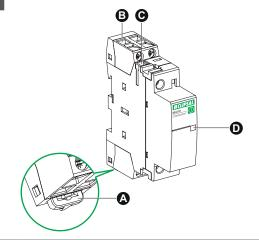


PLEASE NOTE

- The installation, maintenance and eventual replacement of this device must only be carried out by a qualified electrician.
- This device must not be repaired.
- All applicable local, regional and national regulations must be complied with during the installation, use, maintenance and replacement of this device.
- This device should not be installed if, when unpacking it, you observe that it is damaged.
- Schneider Electric cannot be held responsible in the event of noncompliance with the instructions in this document and in the documents to which it refers.
- The service instruction must be observed throughout the life time of this device.

Description



- A Clip for DIN rail mounting
- B Connection terminals main circuit
- G Connection terminals control circuit
- Status indicator

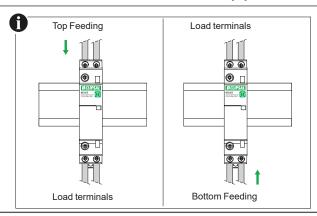
Installation

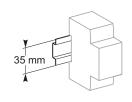
A A DANGER

HAZARD OF ELECTRIC SHOCK, EXPLOSION OR ARC FLASH

- Turn off all power supplying this device before working on it.
- Use a voltage tester with a suitable rated voltage, in order to check that all active conductors aren't energized.

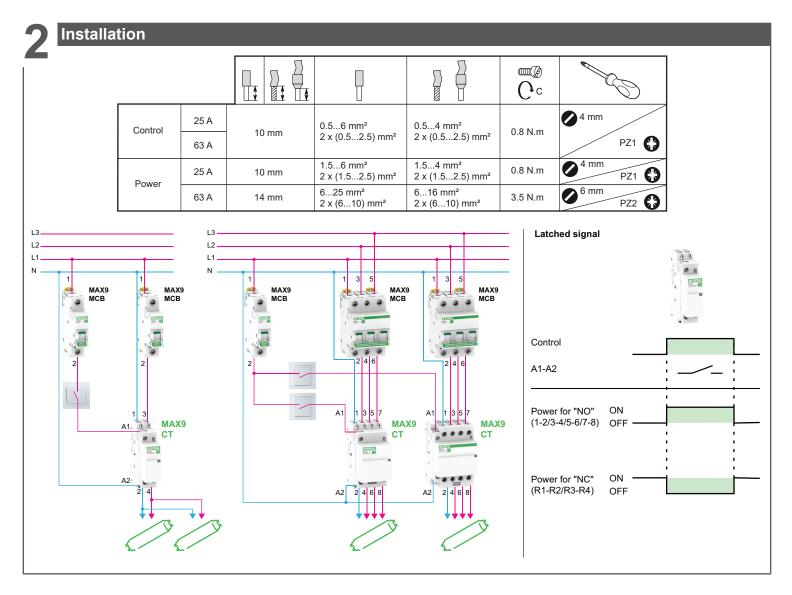
Failure to follow these instructions will result in death or serious injury.

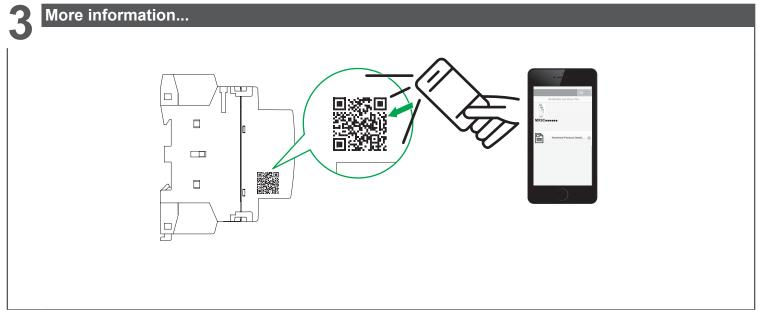






± 30° vertical





Clipsal by Schneider Electric (Australia) Pty Ltd 33-37 Port Wakefield Road

Gepps Cross South Australia 5094

JYT3756200-00

Customer Care Centre Tel: 1300 369 233 Email: customercare.au@se.com Fax: 1300 369 288 www.clipsal.com