Warranty Card

This product is guaranteed against faulty materials and workmanship for a period of twelve months from the date of purchase. This warranty becomes void if the product has been tampered with, damaged by accident, damaged in any other way by improper use or has been purchased second hand. All production orders have quality inspections.

> For any customer query or in the unlikely event of a product failure, please contact your local office as set out below.

DO NOT RETURN THE PRODUCT TO THE RETAILER

WARRANTY FOR APPLIANCES USED COMMERCIALLY LIMITED TO 90 DAYS

Model No: RS10 Purchase Date:

Product Purchased From:

Your Name:

Address:

Phone Number:

IMPORTANT!

Please retain this warranty card along with your purchase receipt. Please do not post to the retailer.

RhinoCo Technology Australia Head Office:

9 Hannabus Place, McGrath's Hill, NSW, 2756 Australia Phone: +61 2 4577 4708 Fax: +61 2 4577 4885 www.rhino.com.au

Contact details - 9:00am - 5:00pm (Mon - Fri)

UK Sales Office

Unit 6 Ubique Park, March Way, Battlefield Enterprise Park, Shrewsbury, SY1 3JE Phone: (+44) 0845 644 5421 Email: sales@rhinoco.co.uk

Italy Sales Office

24 Piazza Garibaldi, 98034 Francavilla Di Sicilia (ME) Italy Phone: (+39) 0942 989241 Cell Phone: (+39) 328 6749742 Email: sales@rhinoco.it

South Africa Sales Office

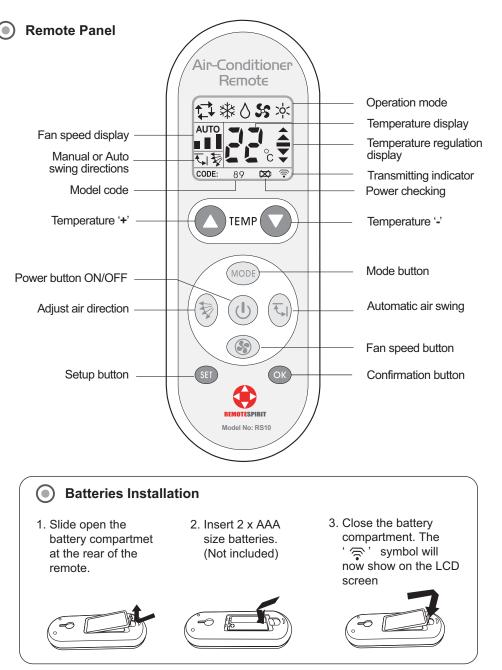
Route 21 Corp/Park, Unit C3 Prospect Close, 311 Regency Drive, Irene Ext 30, South Africa Phone: (+27) 12 345 6626 Email: sales@rhinoco.co.za



Universal Air-Conditioner Remote

Model No: RS10

USER MANUAL



1. Turn on the power to your air condi tioner at the main unit. Then point the RS10 controller at the unit.

2. Press the "SET" button repeatedly until the air conditioner receives a signal from the controller. Normally indicated by a beep sound. Then press the "OK" button to confirm and set the correct code. Your RS10 remote is now ready for use.



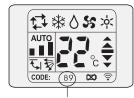


Setting Up - Manual Search

1. Refer to the "Code Table" and locate the correct code for your brand of air conditioner. Example below: (BRAND) = TOSHIBA / (CODE) = 56,57 Then turn on the power to your air conditioner at the main unit and point the RS10 controller at the unit.

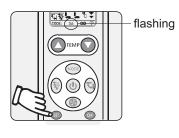
| BRAND | CODE |
|---------|-------|
| TOSHIBA | 56,57 |
| | |

3. When the correct code is displayed press the "OK" button to confirm and set the code. The code will now stop flashing.

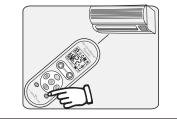


The code will stop flashing

2. Repeatedly press the set button until the code for your air conditioner is flashing on the LCD screen



4. Your RS10 remote should now be ready for use. Check for correct operation of the remote. If it is not working correctly repeat steps 2~4 until correct code is located.



Special Instructions

- Make sure that the air conditioners infrared remote signal receiver is working correctly. If it is not in working order this controller will not function correctly.
- Using this controller will not increse the functions of your existing air conditioner. For example: If your air conditioner does not currently have air swing control the air swing button on this controller will not function.
- · Do not mix different types of batteries together.
- If the electrolyte in the batteries should leak, wipe the contaminated area with a dry cloth and replace with new batteries.
- To prevent the electrolyte from leaking, remove the batteries from the controller when planning not to use the controller for extended periods.



Code Table

| BRAND | CODE | BRAND | CODE | BRAND | CODE |
|---------------------|----------------|-----------------|-------------|-----------------|-------------|
| CARRIER | 88 | HITACHI | 58 | RAYBO | 98 |
| CHANGFU | 76 | HUIFENG | 1 | SAMSUNG | 68,69 |
| CHANGHONG | 15,33,22,27,81 | HUALING.CONROWA | 60 | SANYO NEC | 15~37,63,81 |
| CHIGO | 70 | HUABAO | 71,90,93,94 | SHARP | 51~55,80 |
| CHUNLAN | 64,65 | JOHNSO | 92 | SHENGFENG FEILU | 99 |
| CONIA | 90.93.94 | KELONG | 53,90,91 | SHINCO | 95 |
| CORONA | 38~45 | LG | 77 | SOVA | 71,93 |
| CHUANHUA CONROWA | 0.1.60 | LIANGYU | 92 | TOSHIBA | 56,57 |
| DAIKIN | 72,73,74,75 | MCQUAY | 85 | ТОВО | 89 |
| FUJITSU | 46~50 | MD | 1,56,78,79 | WEILI | 87,96,97 |
| GREE | 66,67,86 | MITSUBISHI | 0~14 | WHIRLPOOL | 61,92 |
| GUANGDA | 0.1.60 | MITSUBISHI | 59,60,92 | XILENG | 64,99 |
| HAIER | 82,83,84 | NATIONAL | 61,62 | YORK | 66,85 |

Other Brands (●)

If you are unsure of the brand of your air conditioner please use the Auto Search method.

| AUX | DAYRELAX | HYUNDAI | MCQUAY | RICAI | TOYO | YAOMA |
|----------|------------|------------|-------------|----------|------------------|----------|
| AUCMA | DONGXIA | HISENSE | MEIHAO | RIJIANG | TONGYI | YAIR |
| AIDELONG | ELECTRA | HUAYU | MENEED | RICHVAST | TSINGHUATONGFANG | ZONGSHEN |
| AOLI | ELECTROLUX | HIKOM | MACRO | SACON | TCL | ZHIAN |
| AOKE | FUSHI | INYCIN | MINGZHOUBAO | SOYEA | TECO | ZYMBO |
| ARISTON | FIYMOUSE | JMSTAR | NISHUANG | Shenbao | TAILING | ZUODAN |
| BOERKA | FEDDERS | JM | NEDFON | SEAPORT | TIANYUAN | ZHONGLI |
| BOER | GALANZ | KANGDI | NISO | SANZUAN | TOYOAIRCON | |
| BENDAO | GEEWEE | KEMING | ОК | SHAPP | TICA | |
| BORLER | GUQIAO | KAIDA | PHIPLE | SANLU | UTTLEDUCK | |
| BROAD | GUANGDA | LIKEAIR | QIXING | SEAYO | WEILI | |
| CKC | GRASEA | LITTLESWAN | QIDI | SNOWPEAR | WEITELI | |
| DAEWOO | HUAGAO | LONGER | ROWA | S-BRIGHT | XINCHENG | |
| DAOTIAN | HICON | LIANFEI | REAM | TRANE | YORK | |